ROBUS°

COMMERCIAL

SPACE UGR≤19 LED PANEL

30W, IP20



PRODUCT INFORMATION DOCUMENT FEATURES

- UGR < 19 complies with the requirements of EN12464 for reading, writing and computer based tasks in offices and other areas
- The driver primary side is pre-wired with the male half of our SWIFT 4 pole connector with the female part supplied for wiring to the supply infrastructure. Four large terminals allow for a number of conductors for loop in/out and permanent and switched live supplies
- Luminance <3000cd/m² at <65° for ease of screen viewing
- A pre-wired Plug & Play universal DALI, Analogue 1-10v, SwitchDim driver option is Available

CONSTRUCTION

- White powder coated aluminium frame
- Polystyrene TPb rated diffuser
- Staal hack nlata











OP 220 240 OPERATING







| PERW | VOLTAGE | CLASS |
|------------------------------------|-------------------|-------------------|
| Product Code: | RSP30406060UGR-01 | RSP30506060UGR-01 |
| Comparable to: | 4 x 18W T8 | 4 x 18W T8 |
| Total Power (W): | 30.8 | 31 |
| Power Factor: | 0.97 | 0.97 |
| Total Light Output (lm): | 3440 | 3560 |
| Total Emergency Light Output (lm): | NA | NA |
| Efficacy (lm/cctW): | 112 | 115 |
| Lux at 1m (lux): | 1460 | 1520 |
| Emergency Lux at 1m (lux): | 60 | 60_ |
| CCT (K): | 4000 | 5000 |
| CRI: | 80 | 80 |
| IP: | 20 | 20 |
| Operation Temperature (°C): | -20 ≤ Ta ≤ +40 | -20 ≤ Ta ≤ +40 |
| Inrush Current: | 30.4A/4.4us | 30.4A/4.4us |
| RG Value: | 0 | 0 |
| SDCM: | 6 | 6 |
| P _{ST} LM: | NA | NA |
| SVM: | NA | NA |
| Energy Class: | D | D |
| Rated Life to L70B50 (Hrs): | 50000 | 50000 |
| Dimensions ØxH (mm): | 595x595x10 | 595x595x10 |
| Weight (kg): | 2.9 | 2.9 |
| Separate Control Gear Information | | |
| Type of Light Source: | LED | LED |
| Full Load Efficiency (%): | 89 | 89 |
| P _{NET} (W): | NA | NA |
| Dimensions (mm): | 123x45x30 | 123x45x30 |

Product is certified to all the relevant standards.

Please contact our technical department for market specific compliances.



COMMERCIAL

SPACE UGR≤19 LED PANEL

30W, IP20

Cone Illuminance Diagram


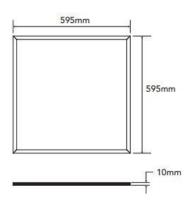


Diagram for RSP30406060UGR-01 in 4000K. Other diagrams available on request

Dimension Diagram



Sensor Data

| Time Off Delay: | NA |
|--------------------------------|----|
| Illuminance Switching Range: | NA |
| Sensitivity Range (%): | NA |
| Mounting Height (max): | NA |
| Detection Zone Diameter (max): | NA |

Polar Intensity Diagram

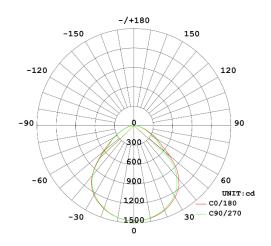


Diagram for RSP30406060UGR-01 in 4000K. Other diagrams available on request

Accessories

| HED2040-D | ΠΔΙΙ | 1_1 NV | Switch | Dim | 40W Rated Driver |
|-----------|-------|--------|--------|--------|------------------|
| 1102040-0 | DALI, | 1-104, | SWILLI | DIIII, | 40W Nateu Driver |

R6060SMKFB-01 Surface Mount Box, 50mm depth

RAMSUS-4W 4 Wire Suspension Kit

RAMSST Safety Bracket & 2M strap

R3EMPK4-PSU 3 Hour Emergency Pack with LiFeP04 Battery

RAMRC Plaster Boards Recessed Clips Kit

RPLBRK-01 Panel Adjustable Suspension Bracket